Resources Regulator Department of Regional NSW





NSW Resources Regulator



regional.nsw.gov.au May 2023



Mining, Exploration and Geoscience

Department of Regional NSW



Resource Regulator Open Cut Drill and Blast Forum 2023 Misfires and Incidents

Presenter name: - Steven Kohler Presenter title: - Inspector of Mines





Contents

KEY POINTS - data from 01 April 2021 to 21 May 2023

- > Types of Misfires
- Misfire incidents
- Summary of Explosives incidents
- > Explosives incidents
- Questions




Misfires types for all mines

- > Shrink Wrap
- Down line issues non communicating detonators
- Detonator fail to fire
- Surface failure not clipping in Nonel
- Explosives desensitised fail to fire
- Dislocation
- Boosters and detonators found
- Stemming



Mining, Exploration and Geoscience Department of Regional NSW





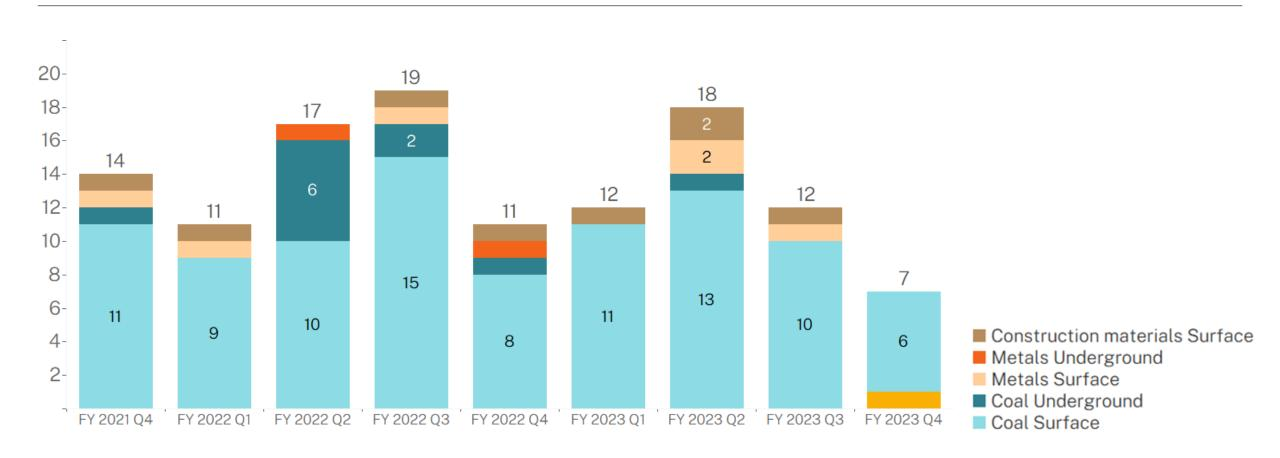






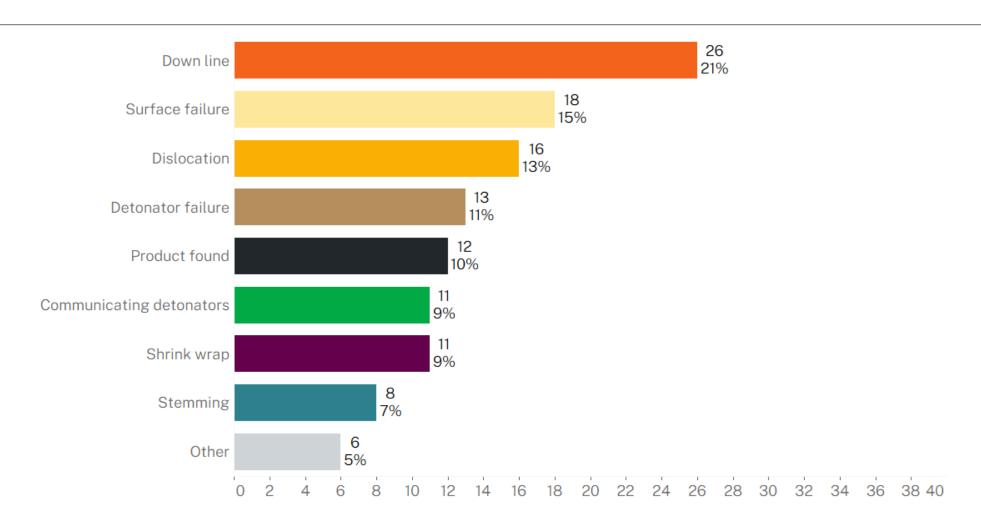


Misfires by sector, operation type and quarter



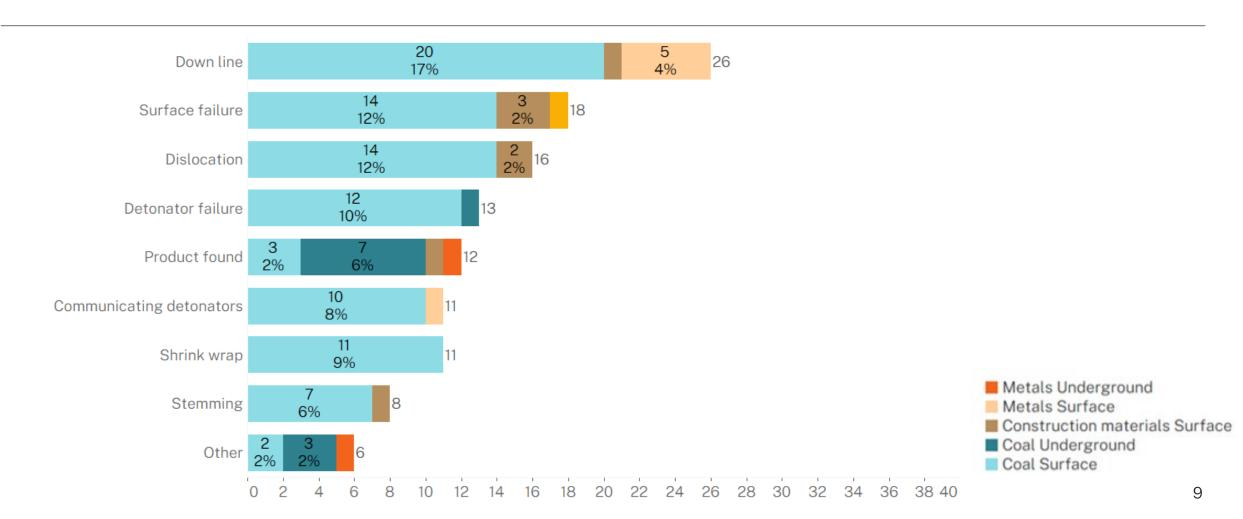


Misfires by type of misfire





Misfires by type of misfire, sector and operation type





Summary of Explosives Incidents



- Reconciliation of HE/IE not matching
- > HE/IE lost on bench
- High explosives found in underground 12 plugs
- Hot hole detonation
- > MMU fire
- Emulsion found in pump cabinet during maintenance
- Explosives found in old magazine (planned for removal)
- > Detonation of explosives in process mill
- Detonation of explosives during bogging
- Faulty Exploder
- Blast fired underground failed to clear tag board
- Unplanned detonation of explosives

Mining, Exploration and Geoscience Department of Regional NSW









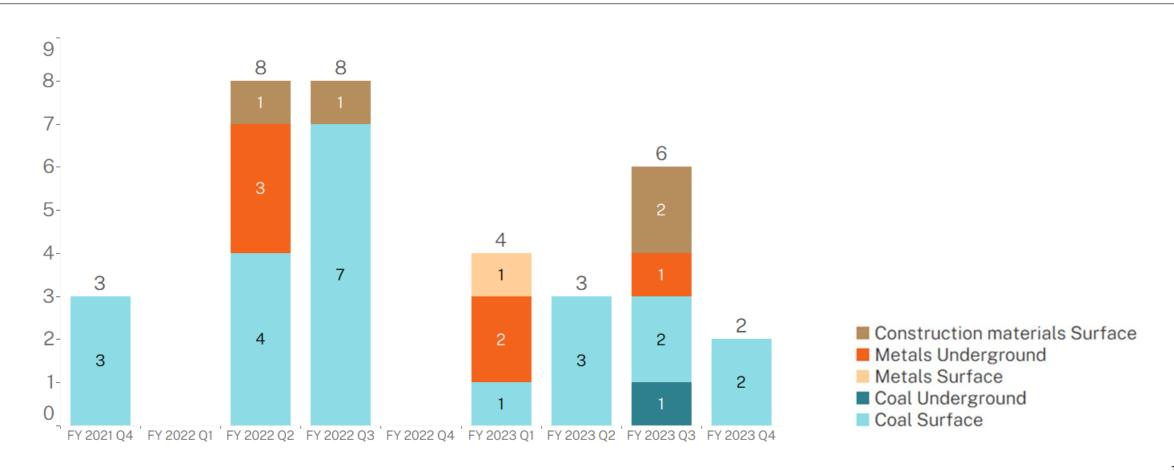






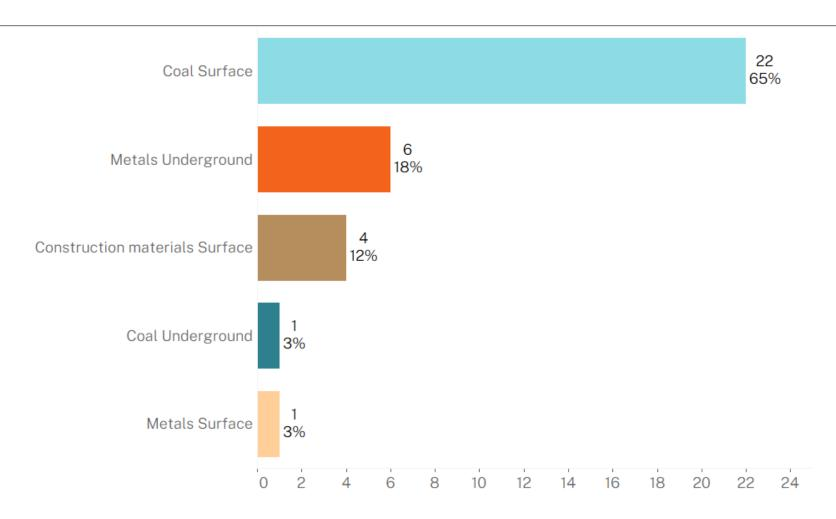


Explosives incidents by sector, operation type and quarter



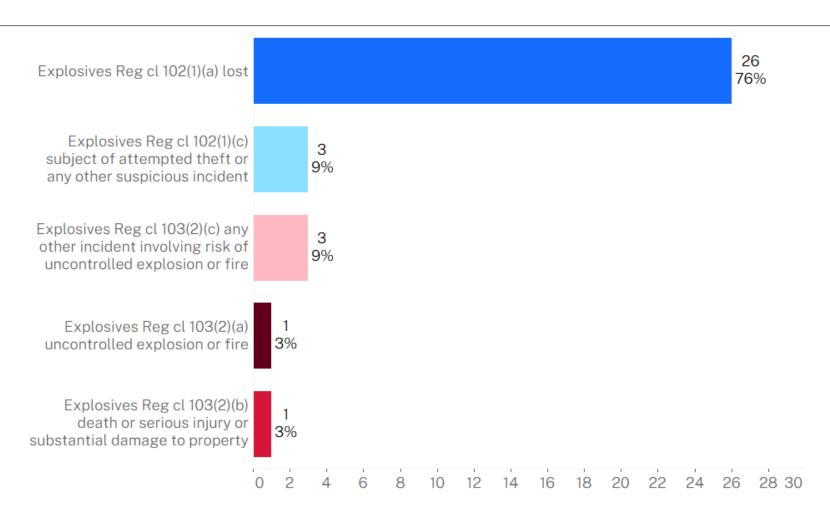


Explosives Incidents by sector and operation type



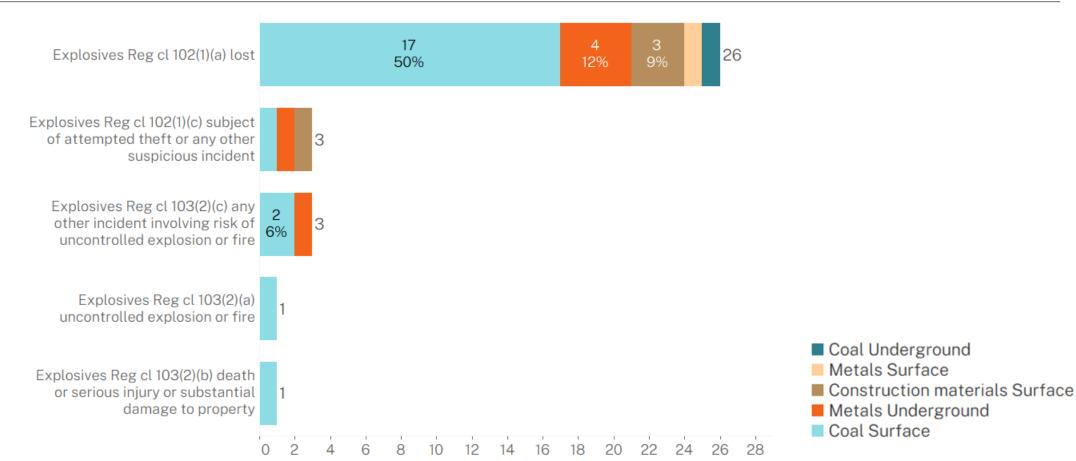


Explosives Incidents by clause





Explosives Incidents by clause, sector and operation type



Mining, Exploration and Geoscience Department of Regional NSW







Mining, Exploration and Geoscience

Department of Regional NSW



Questions



Contents

Key points:

- Brief
- > In-Field inspection and Assessment areas
- Positive observations
- > Improvements
- Questions



Brief

- Explosives are routinely utilised within mining environments and, if not stored, handled or used correctly, can potentially cause serious and/or fatal injuries to workers. For this reason, where explosives are used at an operation, an explosives control plan must be developed and implemented.
- ➤ The NSW Resources Regulator has commenced a program of planned inspections and targeted assessments. The first being stage one Explosives Assessment Program which consist of the following two elements.
- Explosives safety and security. Protect explosives from unintended or uncontrolled detonation, loss, theft and misuse.
- Explosives suitable for application. Explosives are in good condition and used for approved purposes.
- The completion of 40 Stage one Explosives Program assessments in the Open Cut Coal and Metex sectors have been completed.



In-Field inspection and Assessment

- Magazines
- Reload compounds including MMU and or MPU's
- > Shotfirers loading on bench and shotfirers vehicles
- Drilling operations
- > Carry out interviews to determine that workers have an understanding of the sit procedures, Security plan and Explosives Control Plan etc
- Interviews included Shotfirers, drill operators, blast engineers, supervisors, MPU operators etc





Non-Compliant issues - Magazines





Vegetation on mounds.

Magazine signage deteriorating.

Corrosion on the external surface of the magazine.

Trees inside the compound and - along the security fence






Mining, Exploration and Geoscience

Department of Regional NSW



Overloaded magazine and products outside of packaging







Explosives have fallen over and mould on products



Mining, Exploration and Geoscience


Department of Regional NSW

Magazines Good Practice



Correct signage & labelling date after opening of box



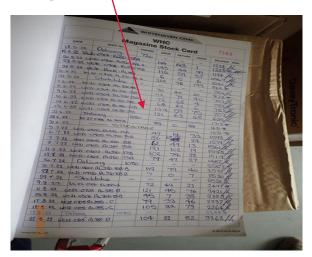


Earthing of magazine correct hazmat box





Magazines with shade roof and mounding and magazine record books





Positive Observations

- Explosives control plan in place
- Explosive security plan in place
- Risk assessments
- > Facilities licenced
- > Procedures and process in place to manage certain aspect of explosives and blasting
- Workers are trained and have an understanding of what is required
- > Magazines are is good condition and comply to most conditions
- Reload compounds are well maintained and comply to most conditions
- On bench activities are managed to on site procedures
- > Shotfirers vehicles and MPU's are mostly compliant to relevant standards and codes
- Good understanding of hot and reactive ground issues.



Improvements not limited to:-

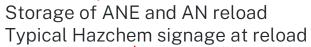
- Security and Explosives control plan are missing vehicle list Explosives vehicles that carry and manufacture explosives
- Loss of magazine keys is not documented
- Emergency management of credible event testing of the plans. Including the correct information in the Hazmat boxes
- Not all risks are identified in the explosives risk assessments including sabotage, refuelling close to ammonium nitrate facilities, impact from equipment -example IT loaded and forklift etc
- Explosives Control Plan missing phases of blasting for example loading holes- dry, wet, hot, decking, through seam etc
- Magazines surface corrosion, earthing, vegetation, mounding not to standard, signage peeling off magazines, detonators and high explosives left outside their original packaging (Not following sites magazine rules)
- > Reload compound Incorrect signage (EIP's) on tanks and silos, ANE tanks have not been inspected for some time for integrity as per AS 4326, end caps missing off ANE hoses etc
- > Shotfirers vehicles Incorrect signage for mixed loads being transported, missing emergency procedure guides on the inside of drivers door, damaged explosives signs /wiring and carry box compliance etc
- > On bench traffic management number of vehicles on the bench, some shotfirers are not aware of the explosives control plan and or security plan.
- > The management of out of date explosives
- Managing risk while working near to exposed edges and under highwalls on blast benches.
- > Training of shotfirers and ensure competency's are meet.



Mining, Exploration and Geoscience

Department of Regional NSW









Mobile processing unit MMU





Shot fires Vehicle Category 2 as per the AEC And compliance plate on carry box.







Summary- The main areas of concern and examples in short

- Placarding Hazchem signage incorrect
- Shotfirers vehicles- Carry box no compliance plate, no emergency response guides
- ➤ Housekeeping Weeds and dry grass in magazine compounds and reload areas, ANE waste in buckets mixed with rags, accumulation of empty packaging and loose explosives.
- Emergency Response Test the emergency plan, understand the type of emergency and know when and where to evacuate
- Security Key register discrepancies not signing for keys, not all explosives are accounted for in the magazine record books.













Emergency Service Information Package (ESIP).

HAZMAT

Justin Allan Manager Emergency Planning and Response Capability (EPRC). May 2023



Department of Regional NSW



Introduction
Justin Allan

Manager Emergency Planning and Response Capability (EPRC)





Justin Allan, Manager EPRC

- 20 years with Fire and Rescue NSW, served operationally as a Firefighter, Officer and Senior Officer. Most recently worked within the Fire Safety, Operational Safety and Office of the Commissioner Directorates.
- I have been with the Resources Regulator since January 2023 and looking to enhance its emergency management capability and provide industry with the tools to safely and efficiently prevent, prepare, respond and recover from emergency incidents.
- Initial focus will be to understand the complexity of emergency management within the mining industry and determine the best pathway to enhance both the Regulator and industry capability.



Emergency Service Information Package (ESIP)

ESIP



What is an ESIP

 An ESIP is an A3 size removable plastic binder which contains concise and relevant information about the site. The information is specifically designed to assist emergency services more easily identify critical factors and to develop and implement an effective Incident Action Plan (IAP) to manage a fire or emergency incident.





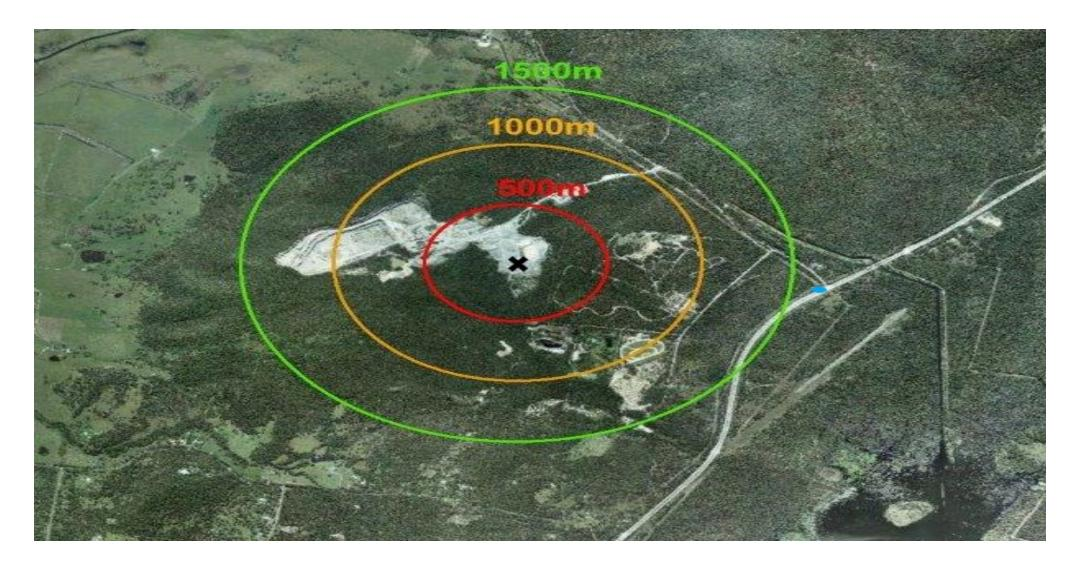
Contents

- An overview of the site (nature of the business, occupation during day/night etc).
- The sites Emergency plan.
- Contact list (a list of key personnel that can be contacted in an emergency).
- Evacuation overview.
- Tactical Check lists including Emergency shutdown procedures.
- Tactical fire plans including hydrant/sprinkler system details, essential utility services, and hazardous chemical locations.
- Details on hazardous chemicals including Manifests.
- Safety data Sheets for HAZCHEM.
- Mapping: Including you are here.



Resources Regulator Department of Regional NSW







Storage

- Within an 'EMERGENCY INFORMATION' container if the premises doesn't have an FCC.
- The Emergency Information container is a weatherproof red box secured with a 003 key, generally located at a site entrance and a magazines/ re-load facilities.
- Within your Incident Control Centre/ Operations Room/ EOC etc.





Location

- Designated site entry point/s.
- Pre determined locations based on consultation with emergency services/ FRNSW.
- Alternate site entry points.
- Outside the magazines.
- Within the cold/warm or safe zone.



Resources Regulator Department of Regional NSW

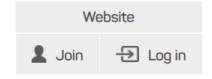


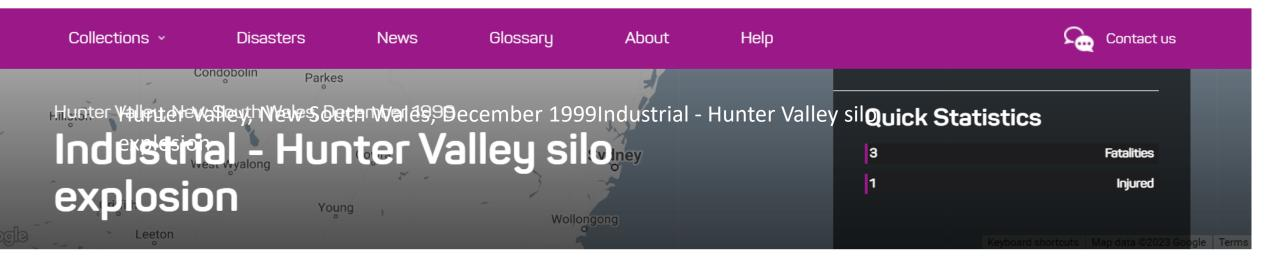




Australian Disaster Resilience

Knowledge Hub





On 6 December 1999, an explosion took place at Rutherford's Caines margarine factory. The explosion was attributed to stored cotton seed which caught fire and created a fireball in the silo. Three individuals were critically injured in the incident and subsequently died. A firefighter also sustained injuries from the incident.



Benefits

- Portable package that can be picked up and moved to any location.
- Allows for quick access of information relevant to responding emergency responders. This is particularly critical for a premises without on-site staff which are remotely monitored.
- Provides easy to read information and instructions which can assist the decisionmaking process, especially for responders unfamiliar with the premises.
- More efficient handling of the incident leading to a better outcome for the business owner/operator or premises occupants (i.e., less damage, quicker resumption of operations, minimise revenue loss).





Department of Regional NSW



EPRC Update

EPRC





EPRC Update

- Continuing with programmed Inspections on Emergency Planning and Response.
- Mine Sub Plan is endorsed and will be released shortly.
- Resources Regulator doctrine updated.
- LEMC/REMC engagements.
- Emergency exercises.
- Industry presentations.





References

- Australian Institute for Disaster resilience (AIDR).
 https://knowledge.aidr.org.au/resources/industrial-hunter-valley-silo-explosion-new-south-wales/
- FRNSW:
- https://www.fire.nsw.gov.au/gallery/files/pdf/guidelines/guidelines_ESIP_and_TFP.pdf
- https://www.fire.nsw.gov.au/page.php?id=9159
- Resources regulator:
- https://www.resourcesregulator.nsw.gov.au/safety/healthand-safety-management/emergency-planning
- Legislation:
- Work Health and Safety regulations 2017
- Work Health and Safety(Mines and petroleum sites) regulations 2022
- Work Health and Safety (Mines and petroleum sites) Act 2013













We are one of a few manufacturers of relocatable explosive storage magazines in Australia.

There will be slight variances between manufacturers product.

However, all relocatable explosive storage magazines must be manufactured to comply with AS2187.1-1998


Who are we?

- Family owned and operated business located in the Lower Hunter Valley, NSW
- Operating since late 1950's through to today
- Specialise in the manufacture and supply of relocatable explosive storage magazines compliant to Australian Standard
- We continue to supply into all areas of mining, quarrying, civil and industrial industries.



Magazine Compliance

- R Duncan Pty Ltd place two compliance plates on a magazine
- R Duncan Pty Ltd magazines built or upgraded prior to 2011 will not necessarily have compliance plates
- Just because a magazine has a compliance plate does not mean that it is compliant to the AS today.
- Modifications may have taken place or the magazine could be damaged or have deteriorated.





Installation of Magazines

- Concrete foundation blocks
- Shade roof cladding kit





Visual Site Inspection

Regular maintenance is the key

- Door hinges
- Paintwork and rust
- Door vent & timberwork
- Roof channel vent
- Keep clear zone
- Stacking at height limits
- Earth points (R Duncan do not provide any advice on earthing of magazines)
- Penetration of external steel skin
- Door restraint
- Locking mechanism





Keep in Mind...

- External vent covers may not be 5mm thick
- Exposed fork slots & base not sheeted
- Internal timber lining not painted
- Water damage via rotary type vents
- Damage to internal floor and walls





Protect the Base

Protecting the base of the magazine is important

- Reduce the chance of extensive rust to the base sheets and runners
- Reduce maintenance costs











Magazine Upgrade










Magazine Upgrade



DRILL AND BLAST FORUM 2023

Explosive Storage and Electrical Risk Management

Matthew Bale, Engineering Director

Hunter Valley 2023



Introduction - Safearth

Specialist electrical engineering consultancy

Leading expertise in earthing, lightning, electric incidents

Work across all industries including mining coal & hard rock

Team of 30+ engineers across Australia

Australian and International standards

- AS1768, IEEE998, AS2067, EG-0 & 1
- AS3007, AS7000

Design, test/commission, audit, investigation





Introduction – Why am I here

Storage of explosives can present significant risks, largely due to high consequence of a failure.

This talk will cover:

- Hazard sources: Lightning, Static, Electrical system
- Controls used to reduce risks
- Monitoring for controls failure and degradation.

These hazards are different, and each have unique controls.



Explosives and Storage



Explosives – Differences and Vulnerabilities

Risk	ANFO / emulsion	Cartridge	Primary explosives/ Detonators
Fire	Classified as non-flammable Can combust if subject to self heating reaction in containment.	Not typically	Yes.
Explosion	Yes. Requires pressure/containment and heat	Yes. Under confinement and heat	Yes. Can be sensitive to shock, flame, spark, electrical current, heat, impact.



Storage Facilities - Magazine





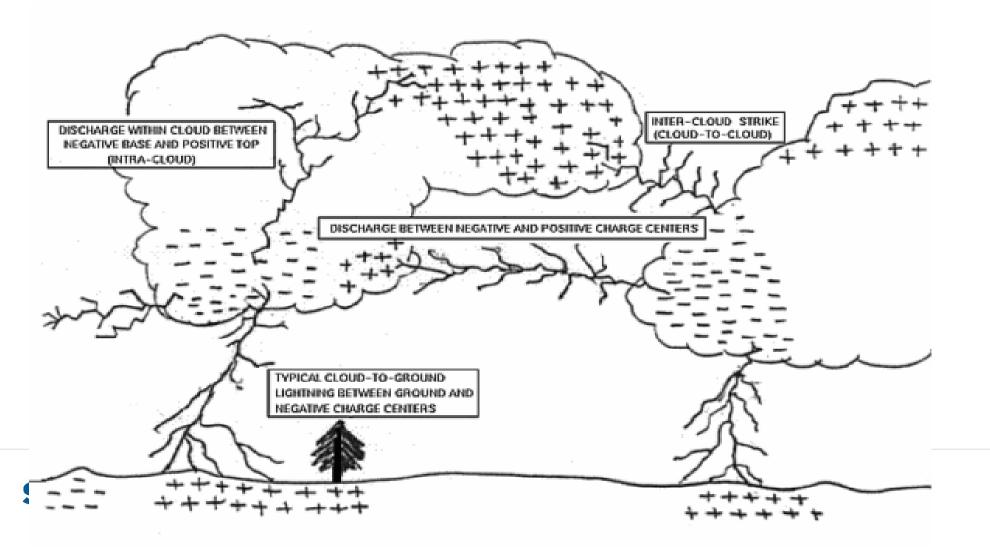
Storage Facilities – Bulk AN



Hazard Sources



Electrical Hazard Sources - Lightning









Electrical Hazard Sources - Lightning



Electrical Hazard Sources - Static





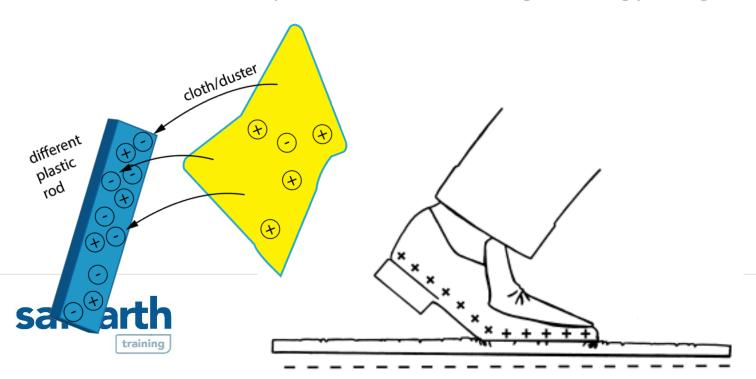
Electrical Hazard Sources - Static

High voltages

Very small currents

Charged object discharges, causing a spark

Spark contains enough energy to ignite high explosives



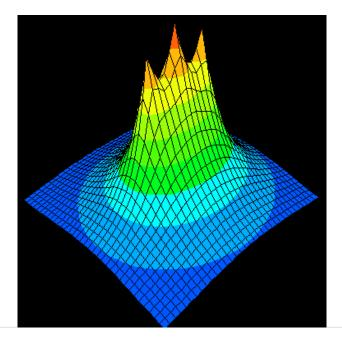


Electrical Hazard Sources – Power System

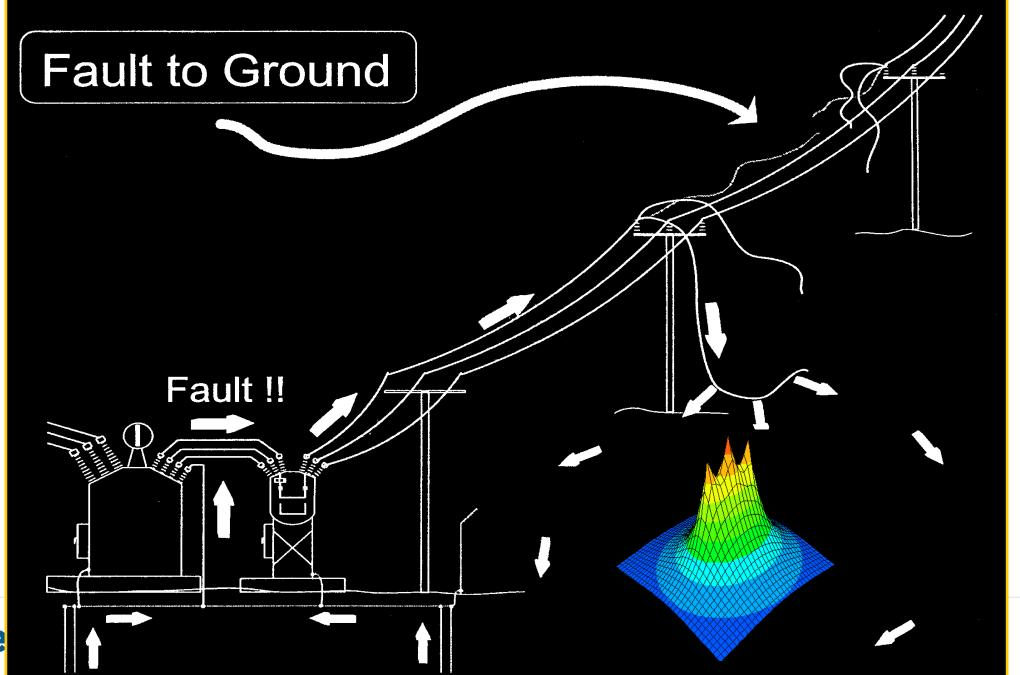


Power System Faults

- Arcing
- Earth Potential Rise from HV









Electrical Hazard Sources – Power System



Induction

- Capacitive coupling from HV powerlines
- Low frequency induction from current flow in powerlines into parallel conductors eg: pipe or fence.



Controls



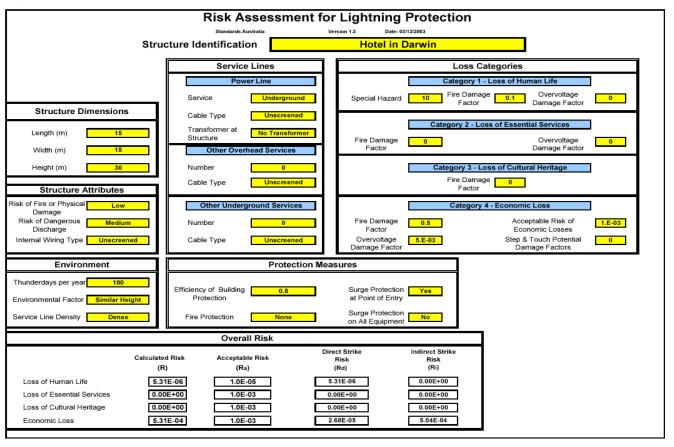
Risk Controls

Hazard Source	Risk Controls
Lightning	Lightning Interception protection Magazine earthing and equipotential bonding Keep fences > 3m Procedural controls for load/unload AS1768
Static	Structure material Bonding and earthing Procedural controls for magazine access PPE – anti static clothing and footwear AS/NZS 1020
Power System	Physical separation to create an exclusion zone No LV supplies within exclusion



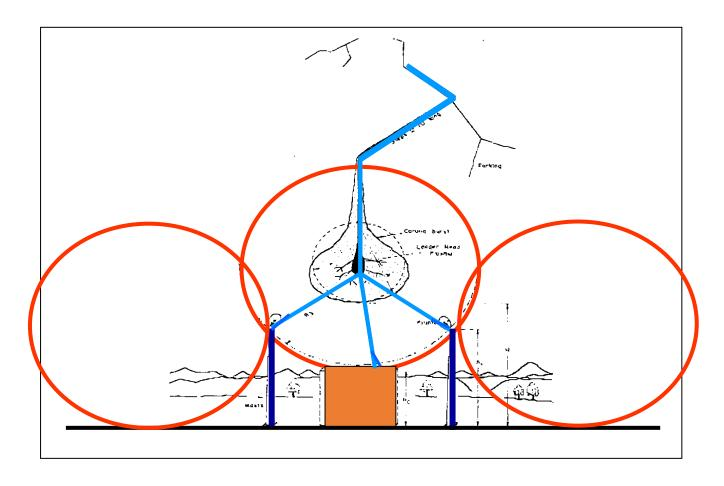
AS1768 - Lightning Protection - Risk Assessment

Example 2—Darwin hotel



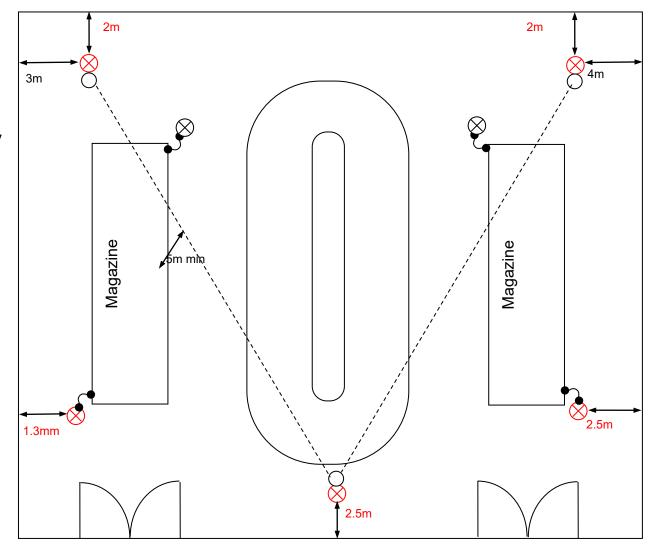


Intercepting the Strike – Rolling Sphere Concept






- \otimes Electrode
- Aerial mast
- --- ACSR (or equiv) catenary
- Perimeter fence









Intercepting the Strike






Intercepting the Strike

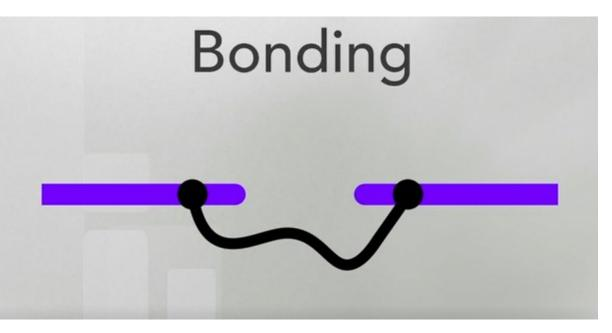




Earthing



Equipotential Bonding



- Deliberate electrical bond between two conductive parts.
- Ensures that two things can never be at different electrical potential
- Eliminates risk of spark between parts
- Effective control for lighting and static.
- Used at doors, gates, tanks, hopper bins

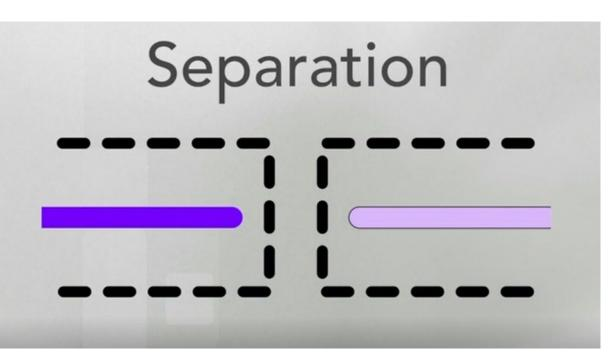


Structure Material





Separation



- Creating an exclusion zone for power
- Reduces a high electrical potential being able to transfer to another area.
- Effective control for power system faults
- Keeps HV and LV out of magazine area
- Separate fencing at least 3m.
- No extension leads into magazine area
- Use battery tools if needed.



Static Controls – People





For highly static environments

Anti-Static work boots





Don't load / unload in a storm









- Regular inspection and test to validate control effectiveness.
- Minor defects can have a big impact on effectiveness of safety control





- Regular inspection and test to validate control effectiveness.
- Minor defects can have a big impact on effectiveness of safety control



Look out for:

- Loose, missing or broken connections
- Connection corrosion
- Electrode or backfill deterioration







Stay Safe



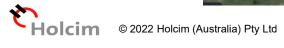


Drill and Blast Presentation Cooma Rd



Overview of site





© 2022 Holcim (Australia) Pty Ltd
A M@fiber of Holcim

Overview continued

- > Site has been operational since the mid 60's
- Supply Canberra and South Coast markets
- Production of Aggregates and road base materials as well as occasional amour rock and ballast.
- ➤ Current consent of 1.5Mt per annum this is sales and ENM/VENM
- > Small crew of 14 people to run the site on a single shift



0 2022 Holcim (Australia) Pty Ltd
A M**⊛th**ber of Holcim

Drill and blast onsite

- ➤ Consent to blast Monday Friday between 9:00am and 3:00pm
- > Small crew of 14 people to run the site on a single shift
- > Currently use contractors onsite to supply and fire our blasts we do not have our own shot firer
- > Site is involved in the design and location of blast with consultation with our blasting contractor
- Consultation with contractors regarding SWMS, RA's and ECP



Site locality





© 2022 Holcim (Australia) Pty Ltd

A Me8ber of Holcim

Challenges

- Ensuring our design is going to meet our needs contractor does not have a vested interest in the result
- Continual improvement
- ➤ Monitoring of the contractor and KPI's for the contractor
- Ensuring the contractors stay in line with changes in legislation
- Managing maintenance program to fit in with our production schedule
- Consent conditions ie; blasting times, monitoring locations
- Dealing with complaints



o 2022 Holcim (Australia) Pty Ltd
A M**94**ber of Holcim

Challenges

- Ensuring our design is going to meet our needs contractor does not have a vested interest in the result
- Continual improvement
- ➤ Monitoring of the contractor and KPI's for the contractor
- ➤ Ensuring the contractors stay in line with changes in legislation
- Managing maintenance program to fit in with our production schedule
- Proximity to community



2022 Holcim (Australia) Pty Ltd
A Meto

Holcim

SNAP, SLAP AND SHOOT INCIDENT 1998

Rob Hayes

Summerfield Consulting



Some Background - 1998

- Google founded
- Bill Clinton denies relations with Monica Lewinsky
- John Howard declined to meet the Spice girls
- Mobile phones were analogue "1G"
- ▶ Thermal Coal was worth US\$26/tonne
- AND.... Open Cut Coal blasting commonly used Nonel or Detonating cord for initiation



Some things have not changed

- Nonel is still a very similar product
- Complacency is still with us





Disclaimer

- 25 years have passed since this incident
- I have not retained investigation reports, only a site notice issued the following day was found
- Digital photos were not commonly taken. One copy of a photograph was found that would have been taken on 35mm film.
- The mine-site has changed hands none of this presentation reflects the current ownership, systems or processes at the mine
- Most people involved have since retired from the industry
- I do not consider myself to be a technical expert on the subject I am passing on what happened

What happened

- An unplanned initiation of an Enduradet non-electric detonator occurred 7:30pm Friday 1 May 1998.
- This initiated a 2.5m deep blasthole containing 33kg of Powergel 2540 stemmed with 1.7m of gravel.
- There were three people on the shot at the time, none sustained serious injury. Two were taken to hospital for observation and released the same night.
- Initial investigations indicate that the Enduradet tail became entangled around the wheel of a stemming truck. The operator of the truck was within 5m of the blasthole when it fired. He sustained a laceration to his hand. The truck sustained considerable damage from flyrock.
- A shotfirer was at a lighting set approximately 7m from the blasthole. He dived behind the lighting set and luckily escaped physical injury.
- Flyrock was spread over a 30m radius and and fortunately missed the second shotfirer at his vehicle off the shot.



The scene – Saturday 2 May 1998

- This photo was taken the following day
 - It had started to rain
 - The photo shows the lighting plant –
 one shotfirer was lowering this at the
 time
 - The stemming truck and crater visible



Snap, Slap and Shoot – a technical description

- Snap, Slap and Shoot is an occurrence where Nonel is stretched tight, snaps, the loose end flings against a metallic object creating a spark to initiate the nonel, and it initiates.
- This was almost unheard of at the time
- The supplier acknowledges that incidents occurred at their detonator plant where Nonel was spun at high speeds on rolls, occasionally became jammed, then the loose end would break and hit against objects
- The Theory emerged that the stemming truck drove over a loaded hole, Nonel became entangled around an axle, then the incident occurred



Learnings

Post Incident Management of People

- I required all three people to undertake post trauma counselling.
- The stemming truck operator refused as a contractor
- Two weeks later the stemming truck operator went on sick leave and resigned from the job

Emergency management

- > 10 vehicles arrived at the scene and parked in a queue on a one lane track into the shot
- Most were well meaning spectators
- When the OCE arrived, he demanded everyone leave, reversing out one at a time

Disturbance of the scene

- Witnesses reported having seen nonel on the axle of the truck on the evening of the incident.
- It was on the ground the following morning

Culture of acceptance

- Considered "normal" to drive over nonel
- Nonel was considered "safe"

Blast Pattern "tidiness" is critical

- Don't drive over Nonel
- Plan your shots
- Secure your downlines



Final Thoughts

- It's real and can happen Don't drive over Nonel!
- Complacency is our enemy
- Emergency response test it
- Investigation technique Treat the statements of key witnesses like gold
- Follow up with those affected



Resources Regulator

Department of Regional NSW



Around the grounds





Upcoming events

MESS 2023

Seminars · Safety

Wednesday, 2 August 2023 at 9:00 am Hyatt Regency Sydney

Mechanical Engineering Safety Seminar

Register now! The Mechanical Engineering Safety Seminar (MESS) is returning in 2023. The NSW Resources Regulator is proud to be hosting the...



MEMSS 2023

Seminars • Safety

Wednesday, 18 October 2023 at 9:00 am Sydney

Save the date: Mining Engineering Safety Seminar

Save the date: Wednesday 18 October 2023 and Thursday 19 October 2023. More details to come.



EESS 2023

Seminars · Safety

Wednesday, 8 November 2023 at 9:00

Save the date: Electrical Engineering Safety Seminar

Save the date: Wednesday 8 November and Thursday 9 November. More details to come.



Resources Regulator

Department of Regional NSW



Thank you

